Time and Costs of Trade in SASEC

Findings of ADB-ESCAP Business Process Analysis (BPA) Study (Phase I)



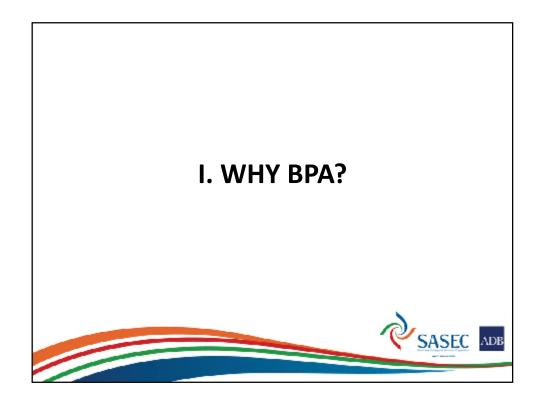


Outline

- I. WHY BUSINESS PROCESS ANALYSIS (BPA)?
- II. WHAT IS BPA?
- III. SELECTION OF CORRIDORS AND PRODUCTS
- IV. KEY FINDINGS
- V. RECOMMENDATIONS
- VI. NEXT STEPS







The Case of Trade Facilitation in SASEC

NTBs in South Asia

- SPS, TBT: 86.3% of total NTBs applied; Tariff quota 9.8%; Anti-dumping measures 7.4%; License requirement 5.3%; Countervailing measures 1.2%
- Inefficient border clearance processes
- Lack of physical infrastructure at borders (e.g., storage, loading facilities etc.,)

(Source: Quantification of South Asia Trade Benefits (ADB, 2008))





Need for Trade Facilitation Database in SASEC

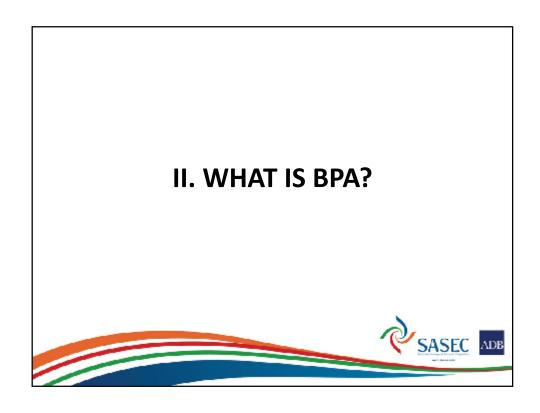
- Doing Business: X & M documents, days to X & M, and cost to X & M)
- Logistics Performance Index (i) Customs efficiency; (ii) infrastructure; (iii) shipments; (iv) logistics; (v) tracking; and (vi) Timeliness
- Enabling Trade Index. (i) Customs efficiency; (ii)
 X&M procedures; and (iii) transparency of border administration
- Enterprise Survey. (i) Export clearance time; (ii) import clearance time

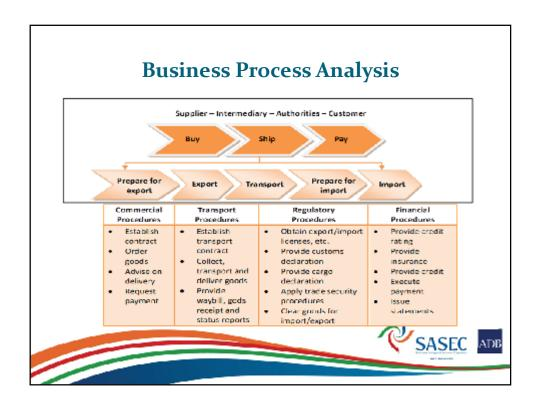
Issues of Doing Business Study

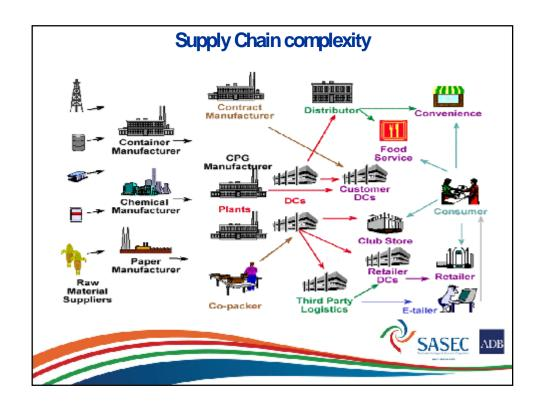
- Spurring debates rather than creating genuine momentum and providing directions for domestic reforms
- Questionable reliability of data and ranking due to:
 - Oversimplified indicators
 - Limited number of data informants
 - Focusing largely on large cities

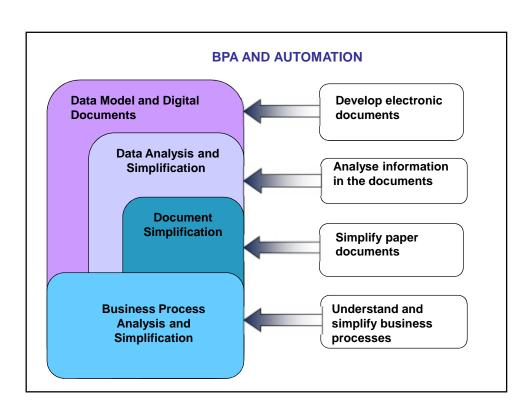






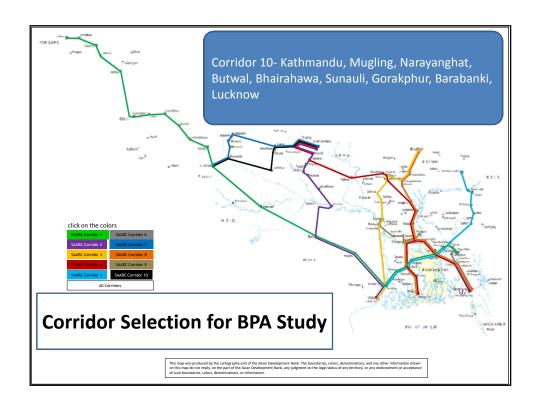




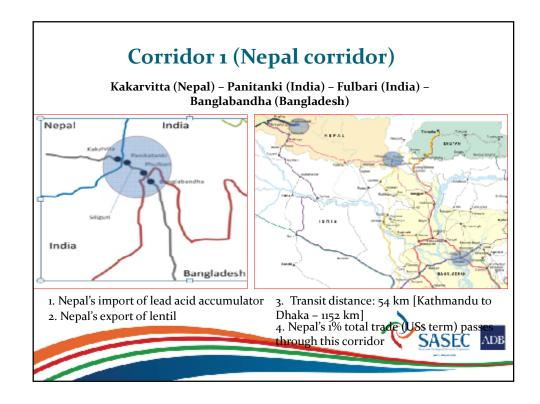


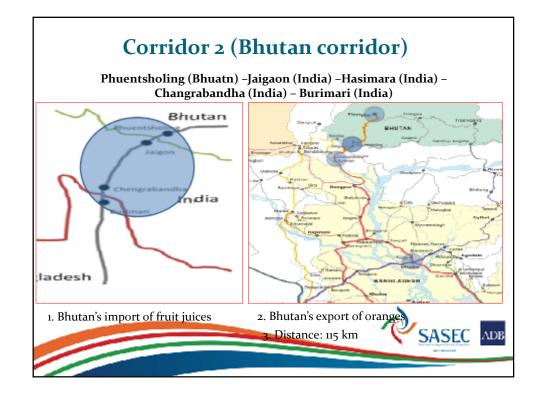
BPA software modeling: Unified Modeling Language (UML) from http://www.uml.org for data analysis Face-To-Face interview for data collection BPA software modeling: Unified Modeling Language (UML) from http://www.uml.org for data analysis Face-To-Face interview for data collection





		E	xport Process	es	
					Third
		Bhutan	Bangladesh	Nepal	Country
ses			Fruit juice		
Š	Bhutan		(0.0, 1.83)		
ĕ		Orange		Lentil	
÷	Bangladesh	(1.54, 6.57)		(1.03, 42.56)	
Import Processes			LAA		CSO**
<u>E</u>	Nepal		(0.06, 1.56)		(8.72,82.01)
				Carpet*	
	Third			(146.36,	
	country			60.61)	





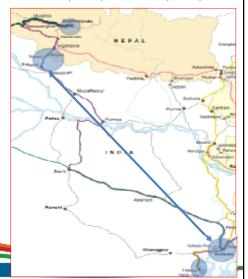
Corridor 3 (Nepal corridor)


Kathmandu (Nepal) - Birgunj (Nepal) -Raxaul (India) - Kolkata (India)

- 1. Nepal's import of Crude soya bean oil
- 2. Nepal's export of carpet
- 3. Distance: 704 km (Kolkata port), 832 km (Haldia port)
- 4. Share of Birgunj customs to total trade: 44%

Handling of cargo by ICD Birgunj

	Containe	rized Cargo	Break Bu	lk Cargo
	No of Train	Total TEUs	No of Train	Total MT
2008/09	178	14702	7	18242
2009/10	207	17616	81	194313
2010/11	222	19440	128	326826
Growth (%)	12.36	16.11	864.29	845.81





Key Findings

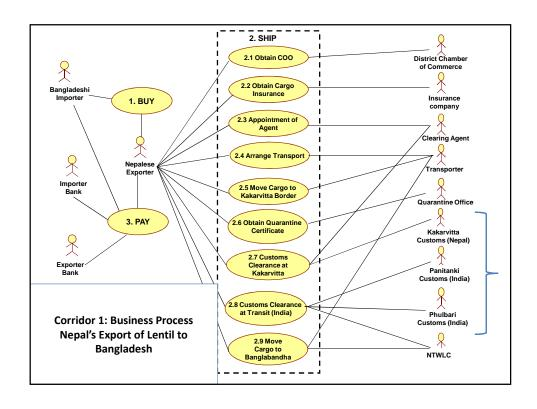
- 1. Business process
- 2. Number of documents
- 3. Cost
- 4. Time
- 5. Transit
- 6. Parties involved
- 7. Other findings

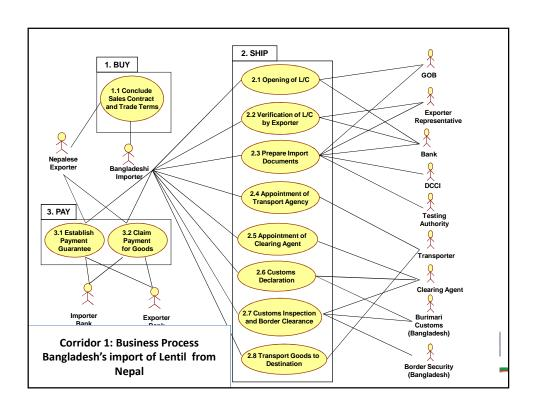


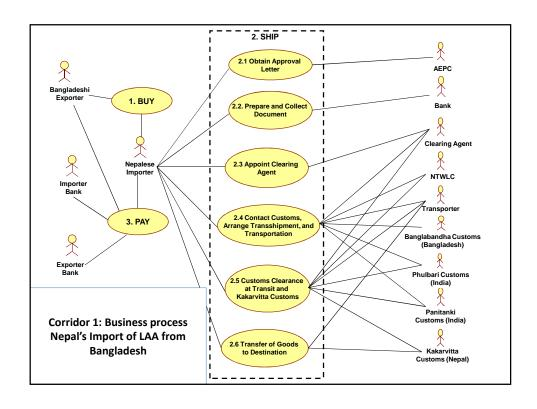


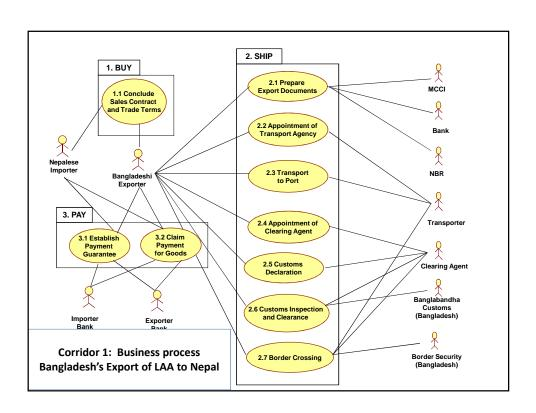
1. Business Process (Example of Corridor 1)



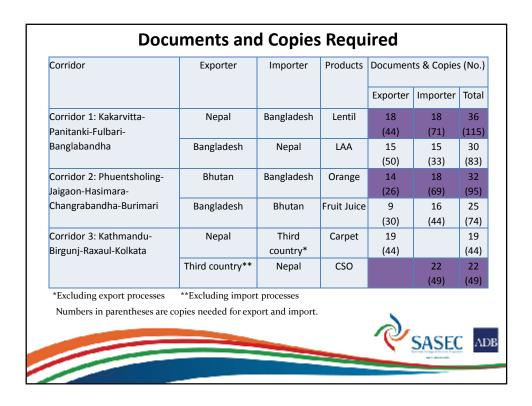












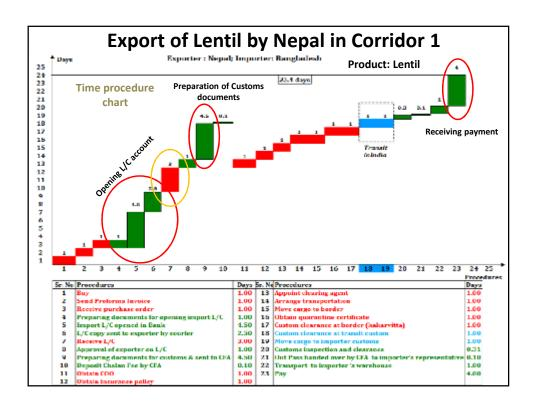


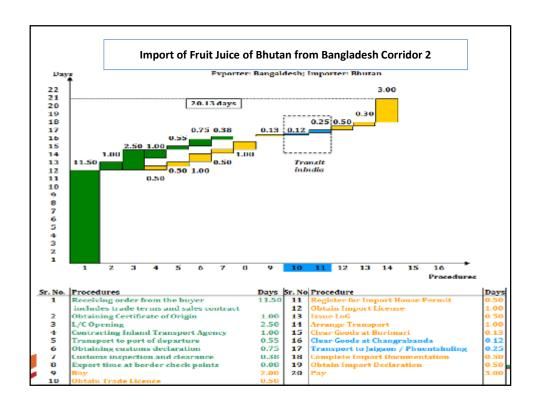
	Exporter: Bangladesh Importer: N	epal	
Sr. No.	Procedures	Cost (US\$)#	Share (%)
1	Fixing terms of trade with importer via local agent	6.00	0.37
2	Cargo Insurance*		
3	Documents preparing for export	19.50	1.22
4	Custom Declaration	6.90	0.43
5	VAT*		
6	C&F charge	221.00	13.78
7	Customs inspection and clearance	200.00	12.47
8	Out pass from port	1.10	0.07
9	Unload to importers vehicle	8.75	0.55
10	Transport cost	202.00	12.59
	Sub-total (export process costs at Bangladesh)	665.25 (1,025)	41.47
11	Contact export agent	0.70	0.04
12	Fix trade term	0.80	0.05
13	Sign and exchange contract	7.40	0.46
14	Service charge for opening L/C	47.00	2.93
15	Obtain approval from AEPC	0.00	0.00
16	Labor charge for loading/unloading at Phulbari/ Banglabandha Custom	31.00	1.93
17	Freight from Phulbari to Kathmandu	573.20	35.74
18	Custom clearing cost for clearing Agent	6.10	0.38
19	Custom clearing cost for NTWLC	203.00	12.66
20	ICD entry fee	1.80	0.11
21	Custom service charge	6.90	0.43
22	Other cost (including informal costs)	60.90	3.80
	Sub-total (import process costs at Nepal)	938.80	
		(2,095)	58.53

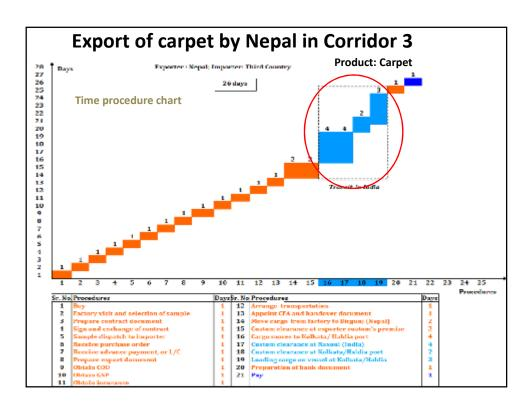
1 Buy 2 Obtain trade license 3 Membership in BCCI 4 Obtain Token No. 5 Membership in BEA, Phuentsholing (one-time) 6 Open L/C 7 Apply for Phyto-sanitary Certificate (PSC) 8 Apply for Certificate of Origin 9 Apply for labor permit 10 Obtain work permit 11 Complete Export Documentation 12 Obtain export declaration 13 Transport to Changrabandha 14 Transit to Burimari 15 Receive payment Sub-total (export process costs in Bhutan) 16 Representative of the importer visits Bhutan and fixes terms of trade with export	0.00 74.55 136.36 9.09 62.51 0.00 5.18 0.27 0.00 4.55 8.75 1.82 138.18 0.00	0.00 10.95 20.04 1.34 9.18 0.00 0.76 0.04 0.00 0.67 1.29 0.27 20.30
3 Membership in BCCI 4 Obtain Token No. 5 Membership in BEA, Phuentsholing (one-time) 6 Open L/C 7 Apply for Phyto-sanitary Certificate (PSC) 8 Apply for Certificate of Origin 9 Apply for labor permit 10 Obtain work permit 11 Complete Export Documentation 12 Obtain export declaration 13 Transport to Changrabandha 14 Transit to Burimari 15 Receive payment Sub-total (export process costs in Bhutan) 16 Representative of the importer visits Bhutan and fixes terms of trade with export	136.36 9.09 62.51 0.00 5.18 0.27 0.00 4.55 8.75 1.82 138.18 0.00	20.04 1.34 9.18 0.00 0.76 0.04 0.00 0.67 1.29 0.27 20.30
4 Obtain Token No. 5 Membership in BEA, Phuentsholing (one-time) 6 Open L/C 7 Apply for Phyto-sanitary Certificate (PSC) 8 Apply for Phyto-sanitary Certificate (PSC) 9 Apply for labor permit 10 Obtain work permit 11 Complete Export Documentation 12 Obtain export declaration 13 Transport to Changrabandha 14 Transit to Burimari 15 Receive payment Sub-total (export process costs in Bhutan) 16 Representative of the importer visits Bhutan and fixes terms of trade with export	9.09 62.51 0.00 5.18 0.27 0.00 4.55 8.75 1.82 138.18	1.34 9.18 0.00 0.76 0.04 0.00 0.67 1.29 0.27 20.30
5 Membership in BEA, Phuentsholing (one-time) 6 Open L/C 7 Apply for Phyto-sanitary Certificate (PSC) 8 Apply for Certificate of Origin 9 Apply for labor permit 10 Obtain work permit 11 Complete Export Documentation 12 Obtain export declaration 13 Transport to Changrabandha 14 Transit to Burimari 15 Receive payment Sub-total (export process costs in Bhutan) 16 Representative of the importer visits Bhutan and fixes terms of trade with export	62.51 0.00 5.18 0.27 0.00 4.55 8.75 1.82 138.18 0.00	9.18 0.00 0.76 0.04 0.00 0.67 1.29 0.27 20.30
6 Open L/C 7 Apply for Phyto-sanitary Certificate (PSC) 8 Apply for Certificate of Origin 9 Apply for labor permit 10 Obtain work permit 11 Complete Export Documentation 12 Obtain export declaration 13 Transport to Changrabandha 14 Transit to Burimari 15 Receive payment Sub-total (export process costs in Bhutan) 16 Representative of the importer visits Bhutan and fixes terms of trade with export	0.00 5.18 0.27 0.00 4.55 8.75 1.82 138.18 0.00	0.00 0.76 0.04 0.00 0.67 1.29 0.27 20.30
7 Apply for Phyto-sanitary Certificate (PSC) 8 Apply for Certificate of Origin 9 Apply for labor permit 10 Obtain work permit 11 Complete Export Documentation 12 Obtain export declaration 13 Transport to Changrabandha 14 Transit to Burimari 15 Receive payment Sub-total (export process costs in Bhutan) 16 Representative of the importer visits Bhutan and fixes terms of trade with export	5.18 0.27 0.00 4.55 8.75 1.82 138.18 0.00	0.76 0.04 0.00 0.67 1.29 0.27 20.30
8 Apply for Certificate of Origin 9 Apply for labor permit 10 Obtain work permit 11 Complete Export Documentation 12 Obtain export declaration 13 Transport to Changrabandha 14 Transit to Burimari 15 Receive payment Sub-total (export process costs in Bhutan) 16 Representative of the importer visits Bhutan and fixes terms of trade with export	0.27 0.00 4.55 8.75 1.82 138.18 0.00	0.04 0.00 0.67 1.29 0.27 20.30
9 Apply for labor permit 10 Obtain work permit 11 Complete Export Documentation 12 Obtain export declaration 13 Transport to Changrabandha 14 Transit to Burimari 15 Receive payment Sub-total (export process costs in Bhutan) 16 Representative of the importer visits Bhutan and fixes terms of trade with export	0.00 4.55 8.75 1.82 138.18 0.00	0.00 0.67 1.29 0.27 20.30
10 Obtain work permit 11 Complete Export Documentation 12 Obtain export declaration 13 Transport to Changrabandha 14 Transit to Burimari 15 Receive payment Sub-total (export process costs in Bhutan) 16 Representative of the importer visits Bhutan and fixes terms of trade with export	4.55 8.75 1.82 138.18 0.00	0.67 1.29 0.27 20.30
11 Complete Export Documentation 12 Obtain export declaration 13 Transport to Changrabandha 14 Transit to Burimari 15 Receive payment Sub-total (export process costs in Bhutan) 16 Representative of the importer visits Bhutan and fixes terms of trade with export	8.75 1.82 138.18 0.00	1.29 0.27 20.30
12 Obtain export declaration 13 Transport to Changrabandha 14 Transit to Burimari 15 Receive payment Sub-total (export process costs in Bhutan) 16 Representative of the importer visits Bhutan and fixes terms of trade with export	1.82 138.18 0.00	0.27
13 Transport to Changrabandha 14 Transit to Burimari 15 Receive payment Sub-total (export process costs in Bhutan) 16 Representative of the importer visits Bhutan and fixes terms of trade with export	138.18 0.00	20.30
14 Transit to Burimari 15 Receive payment Sub-total (export process costs in Bhutan) 16 Representative of the importer visits Bhutan and fixes terms of trade with export	0.00	
15 Receive payment Sub-total (export process costs in Bhutan) Representative of the importer visits Bhutan and fixes terms of trade with export		0.00
Sub-total (export process costs in Bhutan) Representative of the importer visits Bhutan and fixes terms of trade with export	2.40	
16 Representative of the importer visits Bhutan and fixes terms of trade with export	3.18	0.47
	444.44	65.30
	(2,230)	
17 Prenaring documents for opening Import I /C	er 64.00	9.40
17 Preparing documents for opening import L/C	8.00	1.18
18 L/C opening in bank	3.75	0.55
19 L/C copy sent to the exporter(via Courier)	5.00	0.73
20 Documents prepared for customs declaration (to be used by C&F agent)	2.50	0.37
21 C&F charge	27.40	4.03
22 Transport from port to trading place	113.00	16.60
23 Customs inspection and clearance	12.50	1.84
24 Collect Out pass from port	0.00	0.00


Exporter: Nepal; Importer: Third Country							
Sr. No.	Procedure	Cost (US\$)	Share (%)				
1	Contact buyer agent	0.67	0.03				
2	Visit factory by importer agent (local transportation , communication and other expenses e.g. refreshment)	7.30	0.32				
3	Prepare contract document	4.30	0.19				
4	Sign and exchange of document by courier	16.50	0.72				
5	Prepare and collect document	3.00	0.13				
6	Obtain COO from District Chamber of Commerce	130.00	5.69				
7	Obtain GSP Trade and Export Promotion Centre	91.50	4.00				
8	Custom service charge	8.30	0.36				
9	Insurance premium	540.00	23.63				
10	Freight from Kathmandu to Kolkata	1100.00	48.13				
11	Custom clearing agent cost at border	46.00	2.01				
12	Preparation of Bank document	0.80	0.04				
13	Bank service charges for receiving payment	270.00	11.81				
14	Other cost	67.00	2.93				
	Total (export process costs in Nepal)	2285.37 (1,975)	100.000				

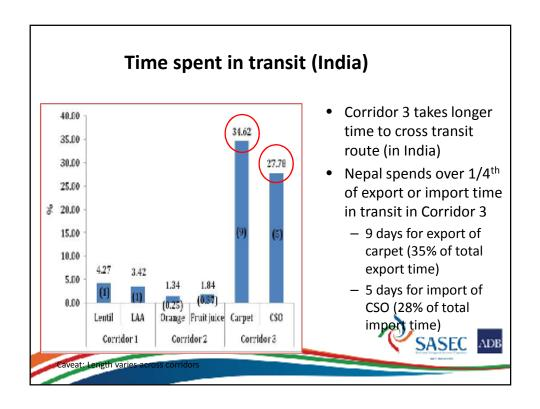


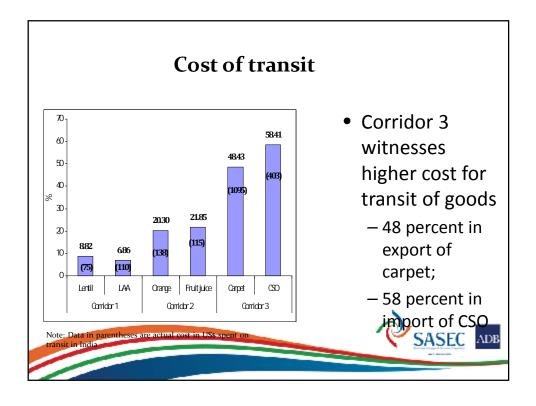











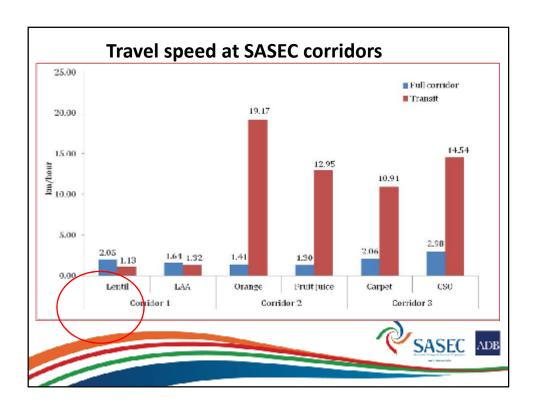




		р	roces	sses						
Corridor	Exporter	Importer	Products			Pa	rties (No.)		
					Exporter			Importer		Tota
				Public	Private	Total	Public	Private	Total	
Corridor 1: Kakarvitta-	Nepal	Bangladesh	Lentil	7	7	14	4	5	9	23
Panitanki-Fulbari- Banglabandha	Bangladesh	Nepal	LAA	3	4	7	7	5	12	19
Corridor 2:	Bhutan	Bangladesh	Orange	10	4	14	3	4	7	21
Phuentsholing- Jaigaon-Hasimara- Changrabandha- Burimari	Bangladesh	Bhutan	Fruit Juice	3	4	7	11	2	13	20
Corridor 3:	Nepal	Third	Carpet	8	7	15				15
Kathmandu-Birgunj-		country*								
Raxaul-Kolkata *Excluding export pro	Third cessesstry**	Nepal **Exc	CSO uding impo	rt proce	sses		7	6	13	13







	2006	2007	2008	2009 2	2010	2011	2012	2013	
Bangladesh	7	7	7	6 6	6	6	6	6	
Bhutan	10	10	8	8 8	3	8	8	9	
India	10	10	8	8 8	3	8	8	9	
Nepal	7	7	9	9 9)	9	9	11	
Panttankt-Eulb	seri-				100	(44)	(71)	(115	
Corridor 1: Kakarvitta- Panitanki-Eulbari- Banglabandha			Nepal	Bangladesh Nepal				36	
			Kangladesh		LAA	15 (50)	15 (33)	(83)	
Corridor 2: Phi Ialgaon-Hasim			Bhutan	Banglade	sh	Orange	14 (25)	18 (69)	32
lalgaon-Hasimara- Changrabandha-Burimari			Bangladesh	Bhutan	Fruit Juice		16 (44)	25 (74)	
Corridor 3: Kar Birgunj-Raxaul		\neg	Nepal	Third country		Carpet	19 (44)		19
			Third country***	Nepal		cso	11.7	22 (49)	(49
							7	CACE	~

Trading across Borders: Comparisons with World Bank DBD, 2013

	Time	to export	(days)	Cost to	export (US	s/TWE)
Economy	WB	ESCAP	ADB	WB	ESCAP	ADB
Bangladesh ¹	25.00	13.50	23.26	1025.00	1015.00	[463.25]
Bhutan ²	38.00	#	20.00	2230.00	#	[435.69]
India ³	16.00	22.00	#	1120.00	532.00	#
Nepal ⁴	41.00	40.5	26.00	1975.00	1066.86	2285.40

	Time	to import (days)	Cost to	import (US	S\$/TEU)
Economy	WB	ESCAP	ADB	WB	ESCAP	ADB
Bangladesh ¹	34.00	9.00	17.10	1430.00	[415.00]	[134.15]
Bhutan ²	38.00	#	15.00	2330.00	#	[303.01]
India ³	20.00	13.00	#	1200.00	359.00	#
Nepal ⁴	38.00	22.00	18.00	2095.00	[320.00]	689.74

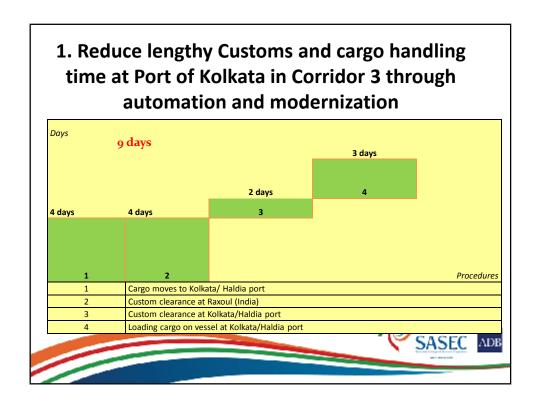
Notes: 1. Export of garments and import of fabrics for ESCAP and export of LAA and import of lentil in case of ADB. 2. Export of orange and import of fruit juice in case of ADB. 3. Export of fabrics and import of rubber tyres for ESCAP; 4. Export of vegetable ghee and import of fabrics for ESCAP and export of carpet and import of CSO for ADB. [] indicate that the bracketed numbers are not comparable to those of DBD since they do not reflect the cost of moving goods to the nearest port; "DBD 2013 presents data for the year 2012 whereas the ESCAP (ARTNeT) data were collected in 2010. #Bhutan was not considered in ESCAP study, whereas India was not considered for ADB study.

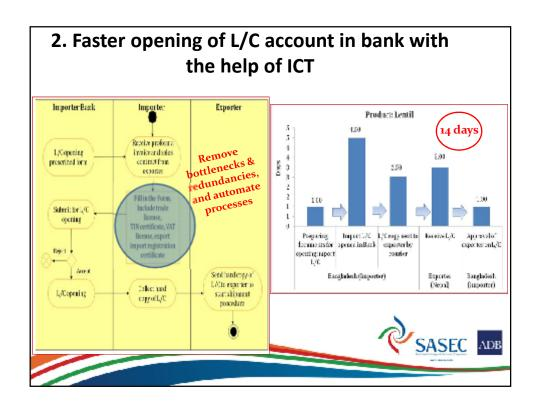
Sources: Calculated based on World Bank's DBD (2013), ESCAP (2011) and ADB country studies

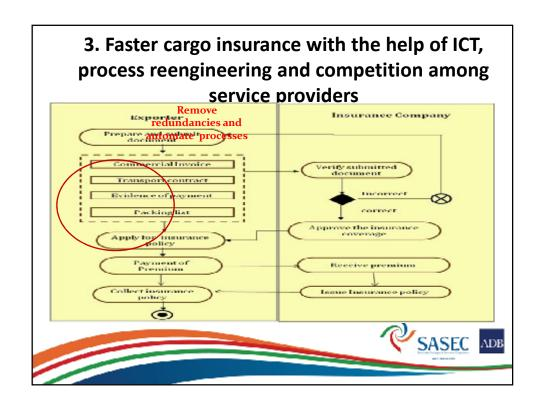


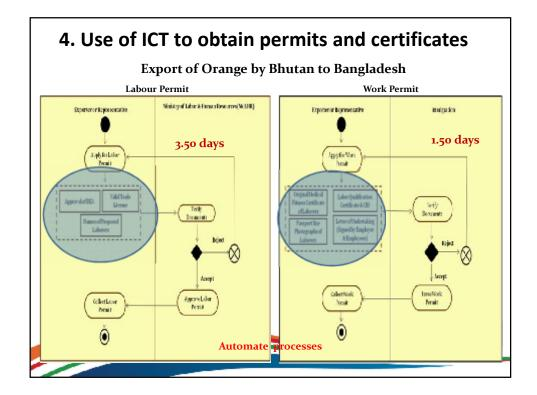






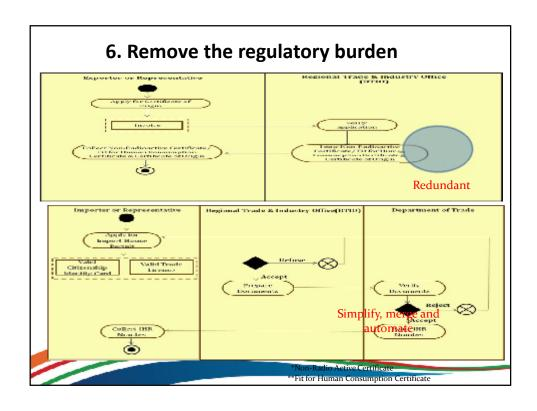


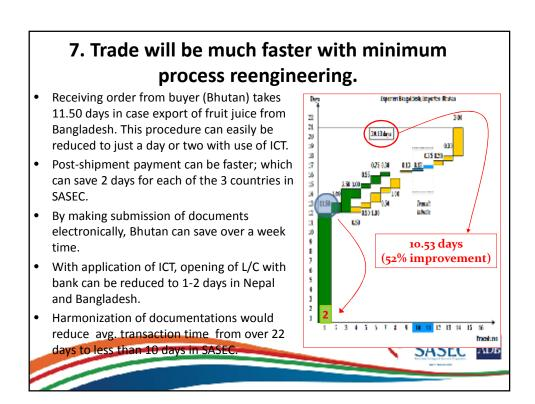




5. Synchronization of cross-border Customs in SASEC should be the priority objective.

- Customs should operate 24x7 basis
 - Birgunj Custom opens at 8 am whereas Raxaul Customs opens only at 10 am
- Full automation and link-up between Customs would reduce transaction time and cost
- Acceptance of cross-border Bill of Lading electronically?
- Lead to paperless trade





	in Corrido	ľ 1		
r. P lo.	rocedures	Location	Actual Time (Day)	Target Time (Day)
1	Buy	Nepal	1.0	
2	Send Proforma Invoice	Nepal	1.0	1.0
3	Receive purchase order	Nepal	1.0	l
4	Preparing documents for opening import L/C	Bangladesh	(1.0)	
5	Import L/C opened in Bank	Bangladesh	4.5	2.0
6	L/C copy sent to exporter by courier	Bangladesh	2.5	
7	Receive L/C	Nepal	3.0	2.0
8	Approval of exporter on L/C	Bangladesh	1.0	0.5
9	Preparing documents for customs & sent to CFA	Bangladesh	4.5	2.0
10	Deposit Chalan Fee by CFA	Bangladesh	0.1	0.1
11	Obtain COO	Nepal	1.0)
12	Obtain insurance policy	Nepal	1.0	2.0
13	Appoint clearing agent	Nepal	1.0	J
14	Arrange transportation	Nepal	1.0	1.0
15	Move cargo to border	Nepal	1.0	1.0
16	Obtain quarantine certificate	Nepal	1.0	1.0
17	Custom clearance at border (Kakarvita)	Nepal	1.0	1.0
18	Custom clearance at transit custom	India	1.0	٦
19	Move cargo to importer customs	India	1.0	0.5
20	Customs inspection and clearance	Bangladesh	0.3	0.3
21	Out Pass handed over by CFA to importer's representative	Bangladesh	0.1	0.1
22	Transport to importer 's warehouse	Bangladesh	1000	0.5
23	Pay	Bangladesh	4.0	CA SZIOC A
		Total	23.4	15.0

+	Ivs. Target Time	for Tro	do in E	
	in Corridor 2	101 11a	ide III FI	uit
Sr. No.	Procedures	Location	Actual Time (Day)	Target Time (Day)
1	Buy	Bangladesh	11.50	2.00
2	Obtaining Certificate of Origin	Bangladesh	1.00	0.50
3	L/C Opening	Bangladesh	2.50	
4	Contracting Inland Transport Agency	Bangladesh	1.00	1.50
5	Transport to port of departure	Bangladesh	0.55	0.55
6	Obtaining customs declaration	Bangladesh	0.75	0.75
7	Customs inspection and clearance	Bangladesh	0.38	0.38
8	Clear Goods at Burimari	Bhutan	0.13	0.13
9	Clear Goods at Changrabandha	Bhutan	0.12	0.12
10	Transport to Jaigaon / Phuentsholing	Bhutan	0.25	0.25
11	Complete Import Documentation	Bhutan	0.50	0.50
12	Obtain Import Declaration	Bhutan	0.50	0.50
13	Pay	Bhutan	3.00	2.00
		Total	20.13	9.18
				(54% improvement

	rridor 3				
No.	Procedures	Location	Actual Time (Day)	Target Time (Day)	
1	Buy	Nepal	1.0	1.0	
2	Factory visit and selection of sample	Nepal	1.0	1.0	
3	Prepare contract document	Nepal	1.0	1.0	
4	Sign and exchange of contract	Nepal	1.0	1.0	
5	Sample dispatch to importer	Nepal	1.0	1.0	
6	Receive purchase order	Nepal	1.0	1.0	
7	Receive advance payment, or L/C	Nepal	1.0	1.0	
8	Prepare export document	Nepal	1.0	1	
9	Obtain COO	Nepal	1.0	1.0	
10	Obtain GSP	Nepal	1.0		
11	Obtain insurance	Nepal	1.0	1.0	
12	Arrange transportation	Nepal	1.0		
13	Appoint CFA and handover document	Nepal	1.0	- 1.0	
14	Move cargo from factory to Birgunj (Nepal)	Nepal	2.0	Ť	
15	Custom clearance at exporter custom's premise	Nepal	2.0	2.0	
16	Cargo moves to Kolkata/ Haldia port from Birgunj	Nepal	4.0	Ť	
17	Custom clearance at Raxaul (India)	India	4.0	2.0	
18	Custom clearance at Kolkata/Haldia port	India	2.0	1.0	
19	Loading cargo on vessel at Kolkata/Haldia port	India	3.0	1.0	
20	Preparation of bank document	Nepal	1.0	0.5	
21	Pay	Third country	1.0	1.0	
		Total	26	17.5 (33% improvement)	

8. Acceptance to subregional transit

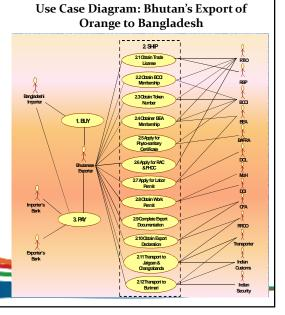
- Elimination of transshipment system in Banglabandha (Bangladesh) can save one day.
- Subregional transit in SASEC is a doable project.
- Transit will help Bangladesh, Bhutan and Nepal to reduce costs and time of transportation and benefit from seamless movement of vehicles.
- It would lead to generate cross-border production networks in SASEC (e.g. food processing, T&C, etc.)
- To start with, subregional transit may be allowed in Corridors 1 and 2.
- Is GMS CBTA a template to follow? Any lessons from CAREC? Or any other region?

9. Development of border infrastructure at	
Corridors 1 and 2 is must.	
Banking & finance	•Setting-up bank in Panitanki and Phuklbari (India)
Testing lab and equipment	•Setting-up testing laboratory / facilities at Phuentsholing •X-ray machines in all the LCSs
Warehouse and parking	•Add parking spaces and warehouses in Panitanki (India), Jaigaon (India), Phuentsholing (Bhutan), Changrabandha (India), Birganj (Nepal), Raxaul (India), etc.
Cargo handling	 Phuentsholing needs cranes, loaders, forklifts and scanning machines, etc. Birgunj need modern handling equipment Changrabanda and Jaigaon need office and handling equipment. Birganj ICD needs modern handling equipment
Approach road	•Road to Kakarvitta from Panitanki and Raxaul to Birgunj congested and narrow. Need to be improved – either separate bypass or underpass •Road condition is not good between Phuentsholing and Hasimara (18 km) and Birpara and Dhupguri (25 km) in India. Development is needed.
Service facilities	• All border posts urgently need addition of service facilities in terms of hotel, Internet, etc. to operate 24x7.
Electricity	•All the border facilities face frequent power cut. Uninterrupted supply of electricity is essential to have the port work 24x7. Captive power facility?
Rolling stocks and railway service	 Increase number of trailers in both Raxaul and Birgunj. Availability of railway engine at Birgunj ICD

10. National single window is essential for paperless trade in SASEC.

- e-filling of documents in Bhutan can save lot of time and cost. Same also applies to Nepal and Bangladesh.
- Payment of duties and incentives should be done electronically.
- Pilot project may be initiated in Bhutan.
- This would effectively lead to establish national window in Bhutan and

other SASEC countries.







ANNUAL REPORT ON TRADE AND TRANSPORT FACILITATION PERFORMANCE IN SOUTH ASIA

- Frequency: Annual Report
- Country coverage: All SAARC countries. First phase 2014: SASEC. Second phase 2015: SASEC+Sri Lanka, Maldives Third phase 2016: SASEC+ other SAARC countries
- Lead domestic agency National trade facilitation and transport committee
- Technical secretariat: ADB in collaboration with ESCAP supported by a core team of international and national consultants
- Data source: Findings from integrated methodologies of BPA, Time Release, and Time-Cost-Distance
- Geographical coverage: Important transport corridors, most populous cities, major land ports, seaports, and airports
- Performance Indicators: Time and cost needed to complete the various activities part of
 the import/export/transit process for selected/strategic products; Average time taken from
 the arrival of the goods to their release (by Customs) and breakdowns of each operation
 between arrival and release; Average time and cost involved in moving a shipment along a
 specified route/corridor
- Process and procedure description. List of agencies and stakeholders involved; List of, trade forms and documents and related laws, rules and regulations





